Composite France

CNP Assurances SA

Key Rating Drivers

Strong, Resilient Credit Profile: The rating reflects CNP Assurances SA's strong capitalisation and leverage, very strong business profile, and stable record of financial performance. CNP's capital and leverage measures compare favourably to Fitch Ratings' 'A+' criteria guidelines and to similarly rated large European peers. These strengths are partly offset by a fairly high asset risks for the rating, and sensitivity to the low interest-rate environment.

Changing Ownership Structure: The rating factors in our expectation that La Banque Postale SA (LBP; A/Stable) will complete the acquisition of CNP's remaining minority shareholding and become CNP's sole shareholder in 2022. Our view is that the transaction will establish CNP as a key and integral part of LBP, which is supportive of an alignment of the Issuer Default Ratings (IDRs) and Outlooks of CNP and LBP.

Very Strong Company Profile: We rank CNP's business profile as 'Favourable' compared with other French insurers', mostly due to the group's very strong and well-established franchise in the French life insurance sector. CNP is the second-largest French life insurer by premiums, and ranks highly among the largest European insurers by assets. It is the third-largest insurer in Brazil and the fifth-largest in Italy.

Improving Business Mix: Fitch views CNP's accelerating business mix shift from traditional general accounts savings to unit-linked and pension products as positive for the credit profile. This ongoing business transformation gradually reduces the company's capital requirements and interest-rate sensitivity and is positive for the earnings profile, ultimately helping the company to strengthen its credit profile, amid prolonged low interest rates.

Capitalisation Strong for Rating: CNP's Prism Factor-Based Capital Model (Prism FBM) score was estimated at 'Very Strong' at end-June 2021 and was also 'Very Strong' at end-2020. Its Solvency II (S2) ratio was 216% at end-September 2021 (208% at end-2020). CNP's capital metrics are sensitive to low interest rates, with a duration gap of under three years.

Low Leverage: The financial leverage ratio (FLR), as calculated by Fitch at end-1H21, was generally stable at 22%, which is consistent with Fitch's benchmark of 10% – 23% for the 'AA' rating category. We estimate that the October EUR500 million new issue will raise FLR by around 1pp.

Stable Earnings Record: CNP's stable history of strong net profits supports the rating. Despite lower business volumes in France, due to the pandemic, and the volatility of the Brazilian real, CNP's return on equity (ROE) for 2020 was 6.7% (2019: 7.6%), as calculated by Fitch, and in line with the lower end of the 'a' category. CNP's net profit for 9M21 rose 10% on 2020 and 2.4% on 2019. We believe CNP will maintain a stable financial performance in the next 12–24 months.

Asset Risks High for Rating: Asset risks are fairly high for the rating, with a risky assets ratio of 98% in 2020, although in line with those of large French bancassurers. The ratio is mainly driven by a high exposure to equity investments, but this is mitigated by CNP's ability to share investment losses with policyholders and a sustained equity-hedging strategy.

Rating Sensitivities

Sustained Prism FBM Score: An upgrade is possible if the Prism FBM score remains comfortably in the 'Very Strong' category in 2021, with current financial performance being maintained.

Capital, Earnings Deterioration: The rating could be downgraded if the Prism FBM score deteriorates to the lower end of the 'Strong' category, with limited prospects for recovery. The rating could be downgraded if the ROE decreases to below 5% for a sustained period.

LBP's Rating: Post-acquisition changes in LBP's IDR could lead to related changes in CNP's ratings.

Rating

CNP Assurances SA

Insurer Financial Strength Rating A+
Issuer Default Rating A

Outlooks

Stable

Financial Data

CNP Assurances				
(EURbn)	2020	2019		
Gross written premiums	27.0	33.5		
Total assets	443	440		
Net income	1.4	1.4		
Return on equity (%)	6.7	7.6		
S2 ratio (%)	208	227		

Source: Fitch Ratings, CNP

Applicable Criteria

Insurance Rating Criteria (November 2021)

Related Research

Moderate Capital Impact from LBP's Increased Shareholding in CNP (October 2021)

French Insurers - Peer Review (August 2021)

Fitch Rates CNP Assurances' Subordinated RT1 Notes (March 2021)

Fitch Rates CNP Assurances' Proposed Tier 2 Notes 'BBB+' (October 2021)

Insurance Diversification Benefits French Banks' Ratings (April 2021)

Analysts

Manuel Arrive, CFA +33 1 44 29 91 77 manuel.arrive@fitchratings.com

Federico Faccio +44 203 530 1394 federico.faccio@fitchratings.com



Key Credit Factors - Scoring Summary

Insurance Ratings Navigator CNP Assurances SA ESG Relevance: **EMEA Life** Operational Profile Financial Profile Debt Service Industry Profile & Operating Environment Factor Asset/Liability & Liquidity Management Reinsurance, Risk Mitigation & Catastrophe Risk Financial Performance & Criteria Elements (see below) Capitalization & Leverage Capabilities and Financial Investment & Asset Risk Levels Company Profile Adequacy Earnings Flexibility aaa AAA aa+ Credit Factor AA+ aa Not Applicable Not Applicable AA Stable BBB+ ввв BBBbb вв bb-BBb+ b B+ ccc+ CCC+ cccccc-СС СС d or rd D or RD

Other Factors & Criteria Elements				
Provisional Insurer Financial Strength				A+
Non-Insurance Attributes	Positive	Neutral	Negative	+0
Corporate Governance & Management	Effective	Some Weakness	Ineffective	+0
Ownership / Group Support	Positive	Neutral	Negative	+0
Transfer & Convertibility / Country Ceiling	Yes	No	0	+0
Insurer Financial Strength (IFS)			Final:	A+
IFS Recovery Assumption	Good			-1
Issuer Default Rating (IDR)			Final:	Α

Ba	Bar Chart Legend			
Ver	tical Bars = R	ange c	of Rating Factor	
Bar	Bar Colors = Relative Importance			
Higher Influence				
Moderate Influence				
Lower Influence				
Bar Arrows = Rating Factor Outlook				
企	① Positive ⇩ Negative			
ŷ	Evolving	_	Stable	

Industry Profile and Operating Environment (IPOE)

Click here for a link to a report that summarises the main factors driving the above IPOE score.



Company Profile

Company Profile Scoring Summary

	Assessment	Sub-Score/Impact
Business profile assessment	Favourable	'aa'
Corporate governance assessment	Moderate/favourable	0
Company profile factor score		'aa'

Favourable Business Profile

Fitch ranks CNP's business profile as 'Favourable' compared with that of all other French insurance companies, mostly due to its very strong and well-established franchise in the French life insurance sector. Given this ranking, Fitch scores CNP's business profile at 'aa' under its credit factor scoring guidelines.

CNP is the second-largest French life insurer, and one of the largest European insurers by assets. It is also France's leading creditor insurer. It aims to gradually develop a retail P&C franchise in France, building on the integration of LBP's activities (approximately EUR1 billion in premiums) planned for 2022. In addition, Caixa Seguradora, the group's Brazilian subsidiary, is the third-largest insurer in Brazil. Finally, with the acquisition of the life business of Aviva in Italy, CNP will be the fifth-largest life insurer in the country. We rank CNP's competitive positioning as 'most favourable' against that of other French insurers.

We believe CNP's business risk profile is 'favourable' compared with French peers. CNP's main business lines are in France, which are mature, and in which CNP has been holding a prominent market position for many years. Premium income fell significantly in 2020 but recovered strongly in 9M21 to slightly above pre-pandemic levels. Strategic business transformation continues at a steady pace, with unit-linked representing 50.6% of savings premiums at end-September globally. CNP is exposed to economic turbulence in Brazil, its rapidly growing market for premiums and earnings.

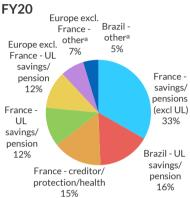
CNP's diversification ranks as 'moderate' compared with French peers, which are traditionally well-diversified between life, health and P&C products. In 2020, CNP's business mix was mostly skewed towards savings and pension products (80% of 9M21 premium income, with the remainder being mainly creditor insurance/protection. CNP's international growth has mostly been driven by Caixa Seguradora in Brazil in the past few years. The French market accounted for 63% of CNP's 9M21 premium income (2020: 60%), while Brazil accounted for 20% of premiums. We believe CNP's acquisition of Aviva plc's Italian life business and planned integration of LBP's P&C business is positive for diversification.

As a multi-partnership bancassurer, CNP has robust and diversified distribution networks, benefitting from long-term distribution agreements with its banking partners, including LBP and Groupe BPCE (A+/Negative) in France, Caixa Economica Federal (BB-/Negative) in Brazil and UniCredit S.p.A. (BBB-/Stable) in Italy.

Corporate Governance - Moderate/Favourable

Fitch ranks CNP's governance as 'Moderate/Favourable'. We view CNP's group and governance structure, as well as its financial transparency, as better than or in line with the norm. We do not expect this evaluation to change materially when LBP becomes sole shareholder of CNP.

Business Mix Per Product -



^a Savings/Pensions (excl. UL), creditor, Protection, Health, P&C Source: Fitch Ratings, CNP



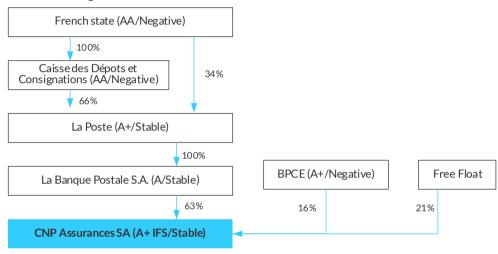
Ownership

LBP is CNP's majority shareholder with a 78.9% stake at end-2021. LBP is 100% owned by La Poste and therefore ultimately owned by the French state.

On 28 October 2021, LBP announced its intention to acquire CNP's minority shareholding and become CNP's sole shareholder. It completed the acquisition of BPCE's 16% stake in December 2021 and will acquire the remainder on the French stock exchange in 1H22.

Our view is that the transaction will establish CNP as a key and integral part of LBP, which is supportive of an alignment of the IDRs and Outlooks of CNP and LBP.

Structure Diagram



Source: Fitch Ratings, CNP, as at December 2021

France



Capitalisation and Leverage

Strong Capitalisation and Leverage for the Rating

CNP's capitalisation is a key rating strength. We estimate the Prism FBM score to be 'Very Strong' at end-June 2021, at a higher level in the category than at end-2020. The company's S2 ratio, calculated using the standard formula and without transitional measures, was very strong at 216% at end-September 2021. The ratio had decreased to 208% at end-2020 from 227% in 2019, due to the ultra-low interest rates environment, similarly to other French life insurers.

Capitalisation Adequacy



Financial Highlights

	2020	2019
Prism score	Very Strong	Very Strong
Prism total AC	42,897	44,653
Prism AC/TC at prism score (%)	106	115
Prism AC/TC at higher prism score (%)	88	96

AC - Available Capital, TC - Target Capital Source: Fitch Ratings, Company

CNP's capital metrics are sensitive to low interest rates, due to the duration gap between assets and liabilities as well as policy holders guarantees on the liability side.. Furthermore, over 50% of CNP's total available capital, as measured by Prism FBM, comprised PPB ('Provision pour Participation aux Benefices'; French profit-sharing reserves), subordinated debt and value of inforce business, which are of lower quality than paid-up capital. These factors constrain our view of CNP's capitalisation to some extent.

The FLR, as calculated by Fitch, was 22% at end-June 2021, which is consistent with Fitch's benchmark range of 10%–23% for the 'AA' rating category. This was similar to end 2020 and 2019 figures. We estimate that the October EUR500 million new issue will increase FLR by around 1pp.

Fitch Expectations

- We expect capitalisation to remain robust in the next 18–24 months and supportive of the rating, as the group continues to shift its business mix towards less capital-intensive products, while continuing to generate steady organic capital. The Prism FBM score should remain 'Very Strong' in 2021. The end-2021 S2 ratio should be slightly higher than the 1H21 ratio.
- The transfer of assets to a "FRPS" (segregated pension fund) will have a 10%–15% positive effect on S2 ratio coverage in 2022 when completed.
- We expect the FLR to remain lower than most large European peers, but to be stable over the next 18-24 months.

Financial Highlights

(%)	2020	2019
Financial leverage ratio	21	21
S2 ratio	208	227
Asset leverage ^a (x)	9	10
Operating leverage ^b (x)	7	8

- ^a Total assets to equity capital
- ^b Total insurance liabilities to equity capital Source: Fitch Ratings; CNP



Debt Service Capabilities and Financial Flexibility

Strong Coverage, Very Strong Financial Flexibility

CNP's debt service ability is strong, with a stable record of FCC ratios in line with the 'a' category, including realised and unrealised gains. FCC is vulnerable to operating earnings volatility, particularly on CNP's Brazilian operations, with some sensitivity to fluctuations of the real despite the company's hedging programme.

CNP is an established frequent bond issuer, as recently shown with Tier 1 and Tier 2 debt issuances in 2021. As such, its financial flexibility is very strong. The maturities of CNP's outstanding subordinated notes are well spread over the next 15 years, thus refinancing risks remain limited. The group has ample issuance capacity under S2.

Fitch Expectations

 We expect CNP's FCC to remain in line with the 'a' category, while financial flexibility will remain very strong.

Financial Performance and Earnings

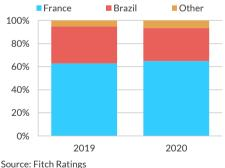
Stable, Strong Earnings Record

CNP has a record of strong profitability, which supports the rating. The pandemic amplified pressures on the group's earnings in 2020, amid prolonged ultra-low interest rates, lower business volumes in France, and volatility of the Brazilian real, amongst other factors. Despite these turbulences, CNP's ROE was 6.7% (2019: 7.6%), as calculated by Fitch. This is in line with the lower end of the 'a' category.

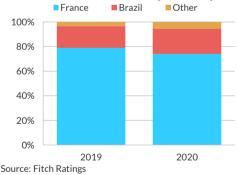
For 1H21, CNP reported an annualised ROE of 7.4%, supported by a rebound in premium income and improved margins. The 9M21 net income was up by 10.0% versus 2020 and 2.4% versus 2019. Premium income recovered strongly in 9M21, and was slightly above the prepandemic levels of 9M19. The strategic business mix transformation towards unit-linked products, as well as personal risk and protection products continues to be strong, which is positive for CNP's earnings profile, along with its improving cost discipline.

CNP's earnings are vulnerable to fluctuations in the real. However, the adverse currency impact in 2020, and 2021 to date, although material for turnover and EBIT figures, is mitigated by net earnings. This is due to the specificities of the group's currency hedging strategy, allowing for a stable earnings record. The group's potential earnings vulnerabilities are factored in its financial performance and earnings score of 'a-', which is low for the rating.





Attributable Net Income by Country



Fitch Expectations

- CNP's operating earnings will continue to face pressures from interest rates and fluctuations in the real.
- We believe the company's increasing diversification, both internationally and into unitlinked and non-life products in France, will ultimately benefit its earnings profile. Thus, we expect net earnings to remain robust, although in the lower end of the 'a' category.

Financial Highlights

(x)	2020	2019
Fixed-charge coverage (including realised and unrealised gains)	8.3	8.7
Source: Fitch Ratings; CNP		

Debt Maturities

(As of end-December 21)	(EURm)
2022	1000
2023	200
2024	500
2025	500
2026	108
2027	1500
2028	500
2029	500
2029	USD500m
2030	1500
2031	USD700m
2032	500
2036	160
Undated ^a	807

^a Undated subordinated notes for which the first call date has already passed Source: Fitch Ratings; CNP

Financial Highlights

(EURm)	2020	2019
Net income	1,350	1,412
Net income return on equity (%)	6.7	7.6
Pre-tax operating return on assets (%)	0.6	0.7
EBIT (reported)	2,614	3,041

Source: Fitch Ratings; CNP



Investment and Asset Risk

Asset Risks High for Rating

Asset risks are high compared to most similarly rated peers', although in line with those of large French bancassurers, mostly due to a higher exposure to equity-like investments. The group's risky assets ratio (RAR) was 98% in 2020 (end-2019: 137%). This sharp decrease was largely due to Fitch's inclusion of only a 75% portion of risky assets supporting fonds euros (French traditional life products), according to Fitch's new guidelines starting in 2020. These guidelines allow the RAR to take into account the loss-sharing features of the fonds euros. On a comparable basis, the 2019 RAR would have been around 105%.

The bond portfolio is of a high quality, with a large proportion of French government bonds. Exposures to Brazilian and Italian sovereign bonds are manageable and do not create significant concentration risks to the group's bond portfolio, in our view.

Asset risks are mitigated by the group's ability to share investment losses with policyholders on its traditional life products, and also its equity hedging strategy, with hedging programmes gradually strengthening since 2016. These mitigating factors make CNP's capital position and earnings profile fairly resilient to equity-market volatility, although sensitivity to low interest rates persists.

Fitch Expectations

 Asset risks should remain high for the rating, and we don't expect any significant shifts in the company's investment strategy, although its ample capital buffers under S2 allow it to search for better yields on an opportunistic basis.

Asset Liability and Liquidity Management

Strong ALM, Very Strong Liquidity

Our assessment of asset and liability management (ALM) and liquidity supports the rating. As a historic leading French life insurer, CNP's ALM practices are sophisticated and well-established. CNP is exposed to interest-rate risk, as reflected in a duration gap maintained slightly below three years. Guaranties on its in-force portfolio are, however, low, at 0.17% at end-June 2021. Its hedging programmes help mitigate the currency risks arising from fluctuations of the real.

The group has a high sensitivity to low interest rates on its capital metrics compared with European peers, though this reflects that of other French bancassurers. This is mitigated by its interest rate hedging programme.

Liquidity is very strong, supported by large amounts of high-quality sovereign and corporate bonds, and substantial cash and money market funds on the balance sheet (amounting to over 8% of total assets). The group's liquidity ratio supports the rating.

Fitch Expectations

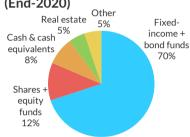
- We believe the group will continue a strategic shift towards products without guaranteed yields, which would be positive to our assessment of ALM, even though sensitivity to low interest rates will persist in the medium term.
- We expect liquidity to remain very strong.

Financial Highlights

(%)	2020	2019
Risky assets to capital	98ª	137 ^b
Unaffiliated shares to capital	89ª	112

^a Ratios include a 75% portion of risky assets supporting fonds euros, as per Fitch guidelines for products with material loss-sharing features ^b105% on a comparable basis with 2020 Source: Fitch Ratings; CNP

Breakdown of Invested Assets (End-2020)



After investment fund look-through Source: Fitch Ratings, CNP

Financial Highlights

(%)	2020	2019
Liquid assets/net technical reserves (excl. unit-linked)	94	97

Source: Fitch Ratings; CNP



Appendix A: Other Ratings Considerations

Below is a summary of additional ratings considerations that are part of Fitch's ratings criteria.

Notching

For notching purposes, the regulatory environment of France is assessed by Fitch as being 'Effective', and classified as following a Group Solvency approach.

Notching Summary

IFS Ratings

A baseline recovery assumption of Good applies to the IFS rating, and standard notching was used from the IFS "anchor" rating to the implied operating company IDR.

Operating Company Debt

Not Applicable.

Holding Company IDR

Not Applicable.

Holding Company Debt

Not Applicable.

Hybrids

Not Applicable.

IFS – Insurer Financial Strength. IDR – Issuer Default Rating Source: Fitch Ratings

Short-Term Ratings

Not applicable.

Hybrid - Equity/Debt Treatment

Hybrids Treatment

Debt Outstanding at end-1H21	Amount (m)	CAR Fitch (%)	CAR reg. override (%)	FLR debt (%)
CNP Assurances SA				
Dated subordinated debt (EUR)	6,668	0	100	100
Dated subordinated debt (USD)	500	0	100	100
Dated subordinated debt (GBP)	300	0	100	100
Dated subordinated debt (EUR, RT1)	500	100	100	0
Dated subordinated debt (USD, RT1)	700	100	100	0
Undated subordinated debt ^a (EUR)	807	0	100	100

CAR – Capitalisation ratio: FLR – Financial leverage ratio. n.a. – not applicable.

For CAR, % shows portion of hybrid value included as available capital, both before (Fitch %) and the regulatory override.

For FLR, % shows portion of hybrid value included as debt in numerator of leverage ratio

^a Undated subordinated notes for which the first call date has already passed

Source: Fitch Ratings

Transfer and Convertibility Risk (Country Ceiling)

None.

Criteria Variations

None.

Insurance Ratings Navigator

France



Appendix B: Environmental, Social and Governance **Considerations**

CNP Assurances SA

FitchRatings **EMEA Life** Credit-Relevant FSG Derivation CNP Assurances SA has 7 ESG potential rating drivers CNP Assurances SA has exposure to impact of extreme weather events/natural catastrophes on operations or asset quality; credit concentrations but this has very low impact on the rating 0 4 CNP Assurances SA has exposure to compliance risk; treating customers fairly; pricing transparency; privacy/data security; legal/regulatory fines; exposure to own cyber risk but this has very low impact on the rating. issues 7 Governance is minimally relevant to the rating and is not currently a driver. 2 2 5

Environmental (E) General Issues	E Score	Sector-Specific Issues	Reference	E Sc	ale
GHG Emissions & Air Quality	1	n.a.	n.a.	5	
Energy Management	1	n.a.	n.a.	4	
Water & Wastewater Management	1	n.a.	n.a.	3	
Waste & Hazardous Materials Management; Ecological Impacts	2	n.a.	n.a.	2	
Exposure to Environmental Impacts		Impact of extreme weather events/natural catastrophes on operations or asset quality; credit concentrations	Financial Performance & Earnings; Investment & Asset Risk	1	

Social (S)					
General Issues	S Score	Sector-Specific Issues	Reference	S Sc	ale
Human Rights, Community Relations, Access & Affordability	1	n.a.	n.a.	5	
Customer Welfare - Fair Messaging, Privacy & Data Security		Compliance risk; treating customers fairly; pricing transparency; privacy/data security; legal/regulatory fines; exposure to own cyber risk	Industry Profile & Operating Environment; Business Profile	4	
Labor Relations & Practices		Impact of labor negotiations, including board/employee compensation and composition	Corporate Governance & Management	3	
Employee Wellbeing	1	n.a.	n.a.	2	
Exposure to Social Impacts		Social responsibility and its effect on brand strength; increased vulnerability due to credit concentrations	Business Profile; Investment & Asset Risk; Financial Performance & Earnings; Reinsurance, Risk Mitigation & Catastrophe Risk	1	

Governance (G)				
General Issues	G Score	Sector-Specific Issues	Reference	G Scale
Management Strategy	3	Operational implementation of strategy	Corporate Governance & Management; Business Profile	5
Governance Structure	3	Board independence and effectiveness; ownership concentration; protection of creditor/stakeholder rights; legal /compliance risks; business continuity; key person risk; related party transactions	Corporate Governance & Management	4
Group Structure		Organizational structure; appropriateness relative to business model; opacity; intra-group dynamics; ownership	Corporate Governance & Management; Ownership	3
Financial Transparency	3	Quality and timing of financial reporting and auditing processes	Corporate Governance & Management	2
				1

How to Read This Page ESG scores range from 1 to 5 based on a 15-level color gradation. Red (5) is most relevant and green (1) is least relevant.

The Environmental (E), Social (S) and Governance (G) tables break out the individual components of the scale. The right-hand box shows the aggregate E, S, or G score. General Issues are relevant across all markets with Sector-Specific Issues unique to a particular industry group. Scores are assigned to each sector-specific issue. These scores signify the credit-relevance of the sector-specific issues to the issuing entity's overall credit rating. The Reference box highlights the factor(s) within which the corresponding ESG issues are captured in Fitch's credit analysis.

The Credit-Relevant ESG Derivation table shows the overall ESG score. This score signifies the credit relevance of combined E, S and G issues to the entity's credit rating. The three columns to the left of the overall ESG score summarize the issuing entity's sub-component ESG scores. The box on the far left identifies some of the main ESG issues that are drivers or potential drivers of the issuing entity's credit rating (corresponding with scores of 3, 4 or 5) and provides a brief explanation for the score.

Classification of ESG issues has been developed from Fitch's sector ratings criteria. The General Issues and Sector-Specific Issues draw on the classification standards published by the United Nations Priniciples for Responsible Investing (PRI) and the Sustainability Accounting Standards Board(SASB).

Sector references in the scale definitions below refer to Sector as displayed in the Sector Details box on page 1 of the navigator.

Н	CREDIT-RELEVANT ESG SCALE ow relevant are E, S and G issues to the overall credit rating?
5	Highly relevant, a key rating driver that has a significant impact on the rating on an individual basis. Equivalent to "higher" relative importance within Navigator.
4	Relevant to rating, not a key rating driver but has an impact on the rating in combination with other factors. Equivalent to "moderate" relative importance within Navigator.
3	Minimally relevant to rating, either very low impact or actively managed in a way that results in no impact on the entity rating. Equivalent to "lower" relative importance within Navigator.
2	Irrelevant to the entity rating but relevant to the sector.
1	Irrelevant to the entity rating and irrelevant to the sector.

ESG Considerations

The highest level of ESG credit relevance, if present, is a score of '3'. This means ESG issues are credit-neutral or have only a minimal credit impact on the entity, either due to their nature or to the way in which they are being managed by the entity. For more information on Fitch's ESG Relevance Scores, visit www.fitchratings.com/esg.



The ratings above were solicited and assigned or maintained at the request of the rated entity/issuer or a related third party. Any exceptions follow below.

DISCLAIMER & DISCLOSURES

All Fitch Ratings (Fitch) credit ratings are subject to certain limitations and disclaimers. Please read these limitations and disclaimers by following this link: https://www.fitchratings.com/understandingcreditratings. In addition, the following https://www.fitchratings.com/rating-definitions-document details Fitch's rating definitions for each rating scale and rating categories, including definitions relating to default. Published ratings, criteria, and methodologies are available from this site at all times. Fitch's code of conduct, confidentiality, conflicts of interest, affiliate firewall, compliance, and other relevant policies and procedures are also available from the Code of Conduct section of this site. Directors and shareholders' relevant interests are available at https://www.fitchratings.com/site/regulatory. Fitch may have provided another permissible or ancillary service(s) for which the lead analyst is based in an ESMA- or FCA-registered Fitch Ratings company (or branch of such a company) can be found on the entity summary page for this issuer on the Fitch Ratings website.

In issuing and maintaining its ratings and in making other reports (including forecast information), Fitchrelies on factual information it receives from issuers and underwriters and from other sources Fitch believes to be credible. Fitch conducts a reasonable investigation of the factual information relied upon by it in accordance with its ratings methodology, and obtains reasonable verification of that information from independent sources, to the extent such sources are available for a given security or in a given jurisdiction. The manner of Fitch's factual investigation and the scope of the third-party verification it obtains will vary depending on the nature of the rated security and its issuer, the requirements and practices in the jurisdiction in which the rated security is offered and sold and/or the issuer is located, the availability and nature of relevant public information, access to the management of the issuer and its advisers, the availability of pre-existing third-party verifications such as audit reports, agreed-upon procedures letters, appraisals, actuarial reports, engineering reports, legal opinions and other reports provided by third parties, the availability of independent and competent third-party verification sources with respect to the particular security or in the particular jurisdiction of the issuer, and a variety of other factors. Users of Fitch's ratings and reports should understand that neither an enhanced factual investigation nor any third-party verification can ensure that all of the information Fitch relies on in connection with a rating or a report will be accurate and complete. Ultimately, the issuer and its advisers are responsible for the accuracy of the information they provide to Fitch and to the market in offering documents and other reports. In issuing its ratings and its reports, Fitch must rely on the work of experts, including independent auditors with respect to financial statements and attorneys with respect to legal and tax matters Further, ratings and forecasts o

The information in this report is provided "as is" without any representation or warranty of any kind, and Fitch does not represent or warrant that the report or any of its contents will meet any of the requirements of a recipient of the report. A Fitch rating is an opinion as to the creditworthiness of a security. This opinion and reports made by Fitch are based on established criteria and methodologies that Fitch is continuously evaluating and updating. Therefore, ratings and reports are the collective work product of Fitch and no individual, or group of individuals, is solely responsible for a rating or a report. The rating does not address the risk of loss due to risks other than credit risk, unless such risk is specifically mentioned. Fitch is not engaged in the offer or sale of any security. All Fitch reports have shared authorship. Individuals dentified in a Fitch report were involved in, but are not solely responsible for, the opinions stated therein. The individuals are named for contact purposes only. A report providing a Fitch rating is neither a prospectus nor a substitute for the information assembled, verified and presented to investors by the issuer and its agents in connection with the sale of the securities. Ratings may be changed or withdrawn at any time for any reason in the sole discretion of Fitch. Fitch does not provide investment advice of any sort. Ratings are not a recommendation to buy, sell or nold any security. Ratings do not comment on the adequacy of market price, the suitability of any security in a particular investor, or the tax-exempt nature or taxability of payments made in respect to any security. Fitch receives fees from issuers, insurers, guarantors, other obligos, and underwriters for rating securities. Such fees generally vary from US\$1,000 to US\$750,000 (or the applicable currency equivalent) per issue in certain cases, Fitch will rate all or a number of issues issued by a particular issuer, or insured or guaranted by a particular insurer or guarantor, for a single annua

For Australia, New Zealand, Taiwan and South Korea only: Fitch Australia Pty Ltd holds an Australian financial services license (AFS license to 337123) which authorizes it to provide credit ratings to wholesale clients only. Credit ratings information published by Fitch is not intended to be used by persons who are retail clients within the meaning of the Corporations Act 2001.

Fitch Ratings, Inc. is registered with the U.S. Securities and Exchange Commission as a Nationally Recognized Statistical Rating Organization (the "NRSRO"). While certain of the NRSRO's credit rating subsidiaries are listed on Item 3 of Form NRSRO and as such are authorized to issue credit ratings on behalf of the NRSRO (see https://www.fitchratings.com/site/regulatory), other credit rating subsidiaries are not listed on Form NRSRO (the "non-NRSROs") and therefore credit ratings issued by those subsidiaries are not issued on behalf of the NRSRO. However, non-NRSRO personnel may participate in determining credit ratings issued by or on behalf of the NRSRO.

 $Copyright @\ 2022\ by\ Fitch\ Ratings,\ Inc.,\ Fitch\ Ratings\ Ltd.\ and\ its subsidiaries.\ 33\ Whitehall\ Street,\ NY,\ NY\ 10004.\ Telephone:\ 1-800-753-4824,\ (212)\ 908-0500.\ Fax:\ (212)\ 480-4435.\ Reproduction\ or\ retransmission\ in\ whole\ or\ in\ part\ is\ prohibited\ except\ by\ permission.\ All\ rights\ reserved.$